

Obstacle Free Water Pressure Relief Valve , Full Bore Water Pressure Control Valve

Basic Information

Place of Origin: China
Brand Name: OEM
Certification: EN1074-5
Model Number: A200
Minimum Order Quantity: 1

Price: Negotiable
Packaging Details: Plywood Cases
Delivery Time: 15-60 Days
Payment Terms: L/C, T/T



Product Specification

. Supply Ability:

Material: Ductile Iron GJS500-7

Pilot Material: SS304Tubing: SS304Coating: EPOXY

Diaphragm: Nylon Reinforcement With EPDM

Based On Order

• Rubber: EPDM

• Highlight: adjustable pressure reducing valve



More Images



Product Description

EPOXY Coated Ductile Iron Main Valve A200 PRV Anti cavitation design SS304 Pilot

Our company is specialist in design and production of high quality water valve, and has grown to become one of the leading manufacturers for fluid control valve. We design and manufacture a wide range of fluid valve,, such as float control valve, trunnion ball valve, water pressure reducing valve, rotary airlock valve, sanitary butterfly valve, hydraulic check valve, sewage air release valve, etc. Our constant technical innovation combined with stringent quality control systems has enabled us to deliver high performance and outstanding value in industrial applications.

Technical Data:

Size	DN50-DN800
Working Temperature	- 10 C- 80 C
Flange	AISI B16.1 Or PN16
Flow Media	Clean Water

Consult Factory for other applications

IP68 for water resistance

Comply with BS EN 1074-5, ISO 5208, BS EN 12266-1, BS EN 558-1

Description:

A200 automatically reduces a higher inlet pressure to a steady lower downstream pressure, regardless of changing flow rate and/or varying inlet pressure. This valve is an accurate, pilot-operated regulator capable of holding downstream pressure to a pre-determined limit. When downstream pressure exceeds the pressure setting of the control pilot, the main valve and pilot valve close drip-tight.

Feature:

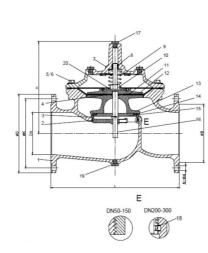
In-line serviceable – Easy maintenance Obstacle free, full bore

Service Fields:

For water system, irrigation system.

Materials And Dimension

DN50-DN350

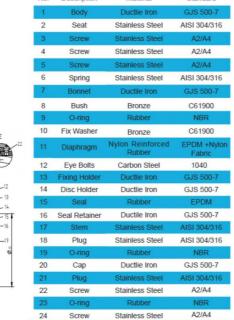


No.	Description	Material	Standard
1	Body	Ductlie Iron	GJS 500-7
2	Seat	Stainless Steel	AISI 304/316
3	O-ring	Rubber	NBR
4	O-ring	Rubber	NBR
5	Bolt	Stainless Steel	A2/A4
6	Washer	Stainless Steel	A2/A4
7	Bonnet	Ductile Iron	GJS 500-7
8	Bush	Bronze	C61900
9	Spring	Stainless Steel	AISI 304/316
10	Caulking Nut	Stainless Steel	A4
10	Cauking Nut	Stall liess Steel	M4
11	Diaphragm	Nylon Reinforced Rubber	EPDM +Nylon Fabric
		Nylon Reinforced	EPDM +Nylon
11	Diaphragm	Nylon Reinforced Rubber	EPDM +Nylon Fabric
11 12	Diaphragm Fixing holder	Nylon Reinforced Rubber Ductlie Iron	EPDM +Nylon Fabric GJS 500-7
11 12 13	Diaphragm Fixing holder Disc Holder	Nylon Reinforced Rubber Ductlie Iron	EPDM +Nylon Fabric GJS 500-7 GJS 500-7
11 12 13 14	Diaphragm Fixing holder Disc Holder Seal	Nylon Reinforced Rubber Ductlie Iron Ductlie Iron Rubber	EPDM +Nylon Fabric GJS 500-7 GJS 500-7 EPDM
11 12 13 14 15	Diaphragm Fixing holder Disc Holder Seal Seat Retainer	Nylon Reinforced Rubber Ductlie Iron Ductlie Iron Rubber Stainless Steel	EPDM +Nylon Fabric GJS 500-7 GJS 500-7 EPDM AISI 304/316
11 12 13 14 15 16	Diaphragm Fixing holder Disc Holder Seal Seat Retainer Stem	Nylon Reinforced Rubber Ductlie Iron Ductlie Iron Rubber Stainless Steel Stainless Steel	EPDM +Nylon Fabric GJS 500-7 GJS 500-7 EPDM AISI 304/316 AISI 304/316
11 12 13 14 15 16	Diaphragm Fixing holder Disc Holder Seal Seat Retainer Stem Plug	Nylon Reinforced Rubber Ductlie Iron Ductlie Iron Rubber Stainless Steel Stainless Steel Stainless Steel	EPDM +Nylon Fabric GJS 500-7 GJS 500-7 EPDM AISI 304/316 AISI 304/316 AISI 304/316

Dime	ension:													Unit:	mm
DN	Model Code	L	PN10	ØD PN16	PN25	PN10	ØK PN16	PN25	Н	PN10	N-Ød PN16	PN25	PN10	ØB PN16	PN25
50	A900-0050	230	165	165	165	125	125	125	177.	4-Ø19	4-Ø19	4-Ø19	Ø99	Ø99	Ø99
65	A900-0065	290	185	185	185	145	145	145	202	4-Ø19	4-ø19	8-ø19	Ø118	Ø118	Ø118
80	A900-0080	310	200	200	200	160	160	160	219	8-Ø19	8-Ø19	8-Ø19	Ø132	Ø132	Ø132
100	A900-0100	350	220	220	235	180	180	190	243	8-Ø19	8-Ø19	8-Ø23	Ø156	Ø156	Ø156
*125	A900-0125	400	250	250	270	210	210	220	243	8-Ø19	8-Ø19	8-Ø28	Ø156	Ø156	Ø156
150	A900-0150	480	285	285	300	240	240	250	333	8-ø23	8-ø23	8-ø28	Ø211	Ø211	Ø211
200	A900-0200	600	340	340	360	295	295	310	428	8-ø23	12-023	12-028	Ø266	Ø266	Ø274
250	A900-0250	730	405	405	425	350	355	370	478	12-Ø23	12-Ø28	12-Ø31	Ø319	Ø319	Ø330
300	A900-0300	850	460	460	485	400	410	430	538	12-ø23	12-Ø28	16-ø31	ø370	Ø370	Ø389
*350	A900-0350	980	520	520	555	460	470	490	550	16-ø23	16-ø28	16-ø34	Ø429	Ø429	Ø448

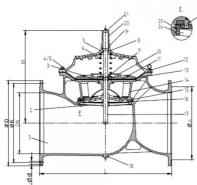
Description

DN400-DN800



Material

Standard



Dime	ension:													Unit	t: mm
				ØD			ØK				N-Ød	ØB			
DN	Model Code	L	Н	PN10	PN16	PN25	PN10	PN16	PN25	PN10	PN16	PN25	PN10	PN16	PN25
400	A900-0400	1100	710	580	580	620	515	525	550	16-028	16-Ø31	16-037	480	480	503
*450	A900-0450	1200	720	640	640	670	565	585	600	20-Ø28	20-ø31	20-Ø37	530	548	548
500	A900-0500	1250	822	715	715	730	620	650	660	20-Ø28	20-034	20-037	582	609	609
600	A900-0600	1450	885	840	840	845	725	770	770	20-Ø31	20-Ø37	20-Ø40	682	720	720
*700	A900-0700	1650	910	910	910	960	840	840	875	24-Ø31	24-Ø37	24-@43	682	720	720
800	A900-0800	1850	1260	1025	1025	1085	950	950	990	24-Ø34	24-Ø40	24-Ø49	901	901	928

Note: 1. *DN450/700 use same internal as DN400/600. 2. AISI 304 factory standard material. consult factory for AISI 316 material.



Beijing Silk Road Enterprise Management Services Co.,LTD









watercontrol-valve.com

NOTE: 1. *DN125/350 use same internal as DN100/300

^{2.} AISI 304 factory standard material. consult factory for AISI 316 material.